

European Semester Country Report for Greece

European Commission – IOBE conference: Greece in the European Semester Policy Framework post Covid-19

> Wednesday, 1 July 2020 Online, Athens

Barbara Kauffmann

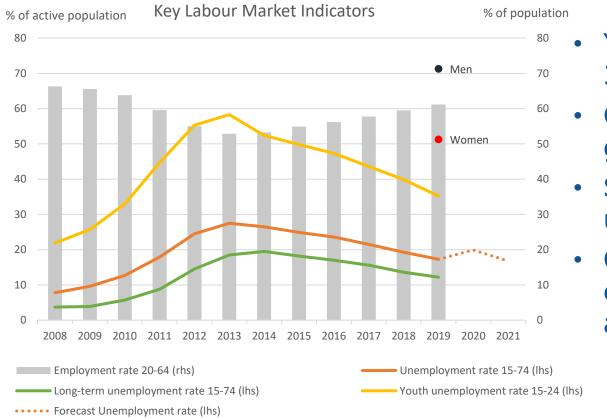
Director, Employment & Social Governance

DG for Employment, Social Affairs and Inclusion

European Commission



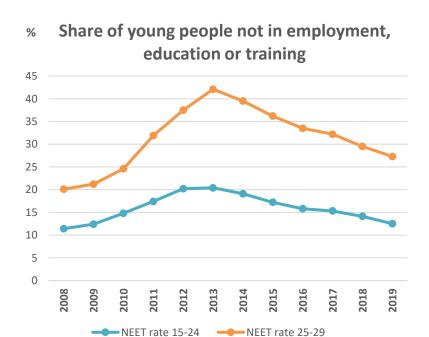
Labour market improved, but structural challenges persist

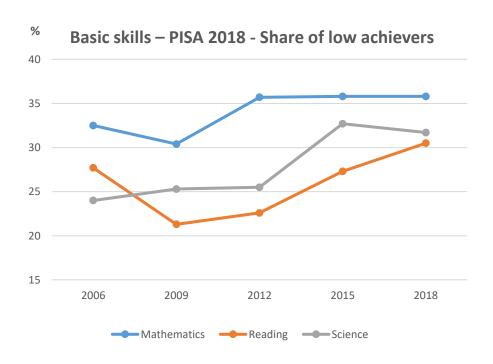


- Youth unemployment: 35.2%
- Gender employment gap: 20 p.p.
- Share of long-term unemployed: 70%
- Capacity of OAED and effectiveness of activation policies



Focus on youth and skills



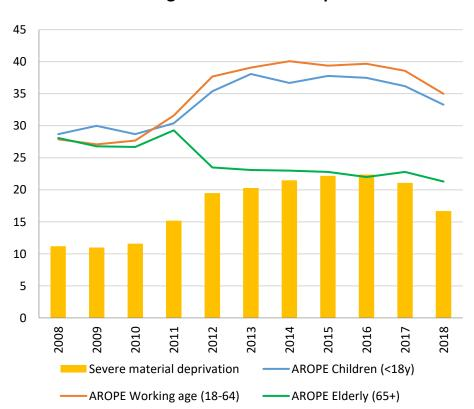




Social situation better, but fragile

Population at risk of poverty or social exclusion and facing severe material deprivation

%

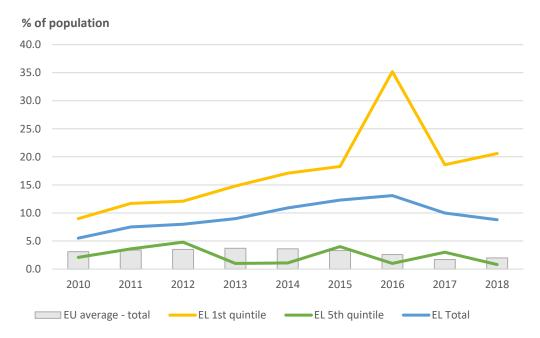


- Still high risk of poverty and social exclusion (AROPE) with children and working-age people particularly affected
- Adequacy of minimum income support
- In-work poverty
- Energy poverty
- Access to affordable housing



Equal access to healthcare


Self-reported unmet needs for medical examination



- Access to medical care high inequalities by income and employment status
- High out-of-pocket and informal payments
- Fiscal sustainability
- Insufficient long-term care services



Social scoreboard: continued improvement



Members States are classified on the Social Scoreband according to a statistical methodology, agreed with the EMCO and SPC Committees. It boks jointly at levels and changes of the indicators in comparison with the respective EU averages and classifies Member States in seven categories. For methodological details, please consult the proposal for a Joint Employment Report 2020, COM(2019) 633 final; NEET: neither in employment nor in education and training; GDHI: gross disposable household income. Update of January 2020.

Top performance

• Early school leaving (4.1%)

Big progress

- Income inequality (5.51)
- Participation in early childcare (41%)
- Digital skills (51%)

Weak but improving

- Unemployment, including LTU
- Poverty and impact of social transfers
- Access to healthcare

Big challenges

- Youth NEET (12.5%)
- Gender employment gap (20%)
- Low employment rate (61.2%)



Ευχαριστώ!